

# Cordless Angle Grinder Series with Variable speed





Delivers the same power as 1,000W corded grinders





## Switch on the tool





The wireless activation function enables clean and comfortable operation.

By connecting a supported tool to the cleaner, you can run the cleaner automatically along with the switch operation of the tool.



40 % UP

## Cutting speed Cutting depth: 20mm ( concrete )

GA021G		140
18V Predecessor Model	100	

Work amount on a full battery charge\*1

Battery: BL4040

about **7 m**Cutting depth: 20mm

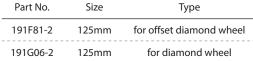
\*1 The test results depend to a great extent on the test

material etc.

Slow Fast

#### Accessories Dust collection wheel guard







#### Wheel cover

for cut-off wheel



Part No.	Size			
162555-4	100mm			
162556-2	115mm			
162557-0/140N45-1	125mm			



## Variable speed control dial (3,000 - 8,500 RPM)

	No load speed (RPM)	Cutting / Rough grinding	Grinding / Finish grinding	Rust removal / Paint removal	Stainless steel polishing
1	3,000				<b>✓</b>
2	4,500			<b>~</b>	<b>~</b>
3	6,000		<b>~</b>	<b>~</b>	<b>✓</b>
4	7,500		<b>~</b>		
5	8,500	<b>~</b>			

5

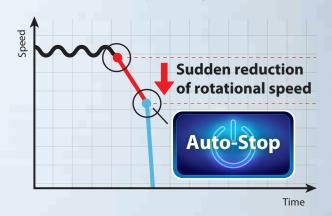
### **High durability**

- Larges ball bearing supports the motor.
- New switch design to reduce contact wearness.



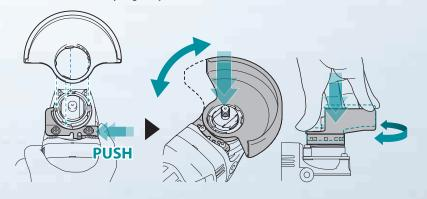
## **Active Feedback sensing Technology**

Shuts down the tool, if the rotation speed suddenly slows down.



## New toolless wheel cover (Slide lever style)

allows for fast and easy angle adjustment and installation / removal of wheel cover.





#### **Electric brake**

maximizes productivity and increases safety for operator

(GA021G/GA022G/GA023G/GA027G/GA028G/GA029G)



#### **Extreme Protection** Technology

is engineered for improved dust and water resistance





#### **Cutting Wheel Cover Attachment** for cutting work

can be attached to the wheel cover for grinding with easy assembling.

Part No.	Size			
199709-0	115mm			
199710-5	125mm			



#### Vibration proof grip set



Part No. 194514-0



#### Slide Switch Type

Wheel Diameter
Hole Diameter
No Load Speed (RPM)
No Load Speed (RPM)
Vibration Level Surface Grinding w/Normal Side Grip:
Disc Sanding w/Normal Side Grip:
Sound Pressure Level / Sound Power Level
Dimensions (Lx W x H) with / BL4025:
with / BL4040: Wheel Diameter


Wheel Diameter
Hole Diameter
No Load Speed (RPM)
Vibration Level Surface Grinding w/ Normal Side Grip:
Disc Sanding w/ Normal Side Grip:
Sound Pressure Level / Sound Power Level
Dimensions (Lx Wx H) with/BL4025:
with/BL4040:











GA027G (🛶

100 mm (4") 16 mm (5/8") 3,000 - 8,500 4.5 m/s² 2.5 m/s² or less 81 dB(A) / 92 dB(A) 413x117x150 mm (16-1/4"x4-5/8"x5-7/8") 425x117x162 mm (16-3/4'x4-5/8"x6-3/8") 2.9 - 3.4 kg (6.4 - 7.5 lbs.)

100 mm (4")

**GA030G** 

**GA024G** 

GA021G (FAR)



Carrying Case

Standard equipment: Grinding Wheel, Toolless Wheel Cover, Side Grip, Lock Nut Wrench, Battery, Charger

#### **Paddle Switch Type**

Wheel Diameter Wheel Diameter
Hole Diameter
No Load Speed (RPM)
Vibration Level Surface Grinding w/ Normal Side Grip:
Disc Sanding w/ Normal Side Grip:
Sound Pressure Level / Sound Power Level
Dimensions (Lx W x H) with BL4025:
with/BL4025:

Wheel Diameter
Hole Diameter
No Load Speed (RPM)
Vibration Level Surface Grinding w/Normal Side Grip:
Disc Sanding w/Normal Side Grip:
Sound Pressure Level / Sound Power Level
Dimensions (L x W x H) with/ BL4025:
with/ BL4040: Wheel Diameter

Net weight

















## 100 mm (4") 16 mm (5/8") 3,000 - 8,500 4,5 m/s² 2.5 m/s² or less 81 dB(A) / 92 dB(A) 413x117x146 mm (16-1/4"x4-5/8"x5-3/4") 425x117x158 mm (16-3/4"x4-5/8"x6-1/4") 2.8 - 3.4 kg (6.2 - 7.5 lbs.) Carrying Case

### 100 mm (4")

16 mm (5/8") 3,000 - 8,500 5.0 m/s<sup>2</sup> 2.5 m/s<sup>2</sup> or less 2.3 m/s of less 81 dB(A) / 92 dB(A) 413x117x150 mm (16-1/4"x4-5/8"x5-7/8") 425x117x162 mm (16-3/4"x4-5/8"x6-3/8") 2.8 - 3.4 kg (6.2 - 7.5 lbs.) GA022G (RAKE)

115 mm (4-1/2") 22.23 mm (7/8") 3,000 - 8,500 5.5 m/s² 2.5 m/s² or less 81 dB(A) / 92 dB(A) 413x130x168 mm (16-1/4"x5-1/8"x6-1/8") 425x130x168 mm (16-3/4"x5-1/8"x6-5/8") 3.0 - 3.6 kg (6.6 - 7.9 lbs.)

**GA025G** 115 mm (4-1/2") 22.23 mm (7/8") 3,000 - 8,500 5.5 m/s² 2.5 m/s² or less 81 dB(A) / 92 dB(A) 413x130x152 mm (16-1/4"x5-1/8"x6") 425x130x165 mm (16-3/4"x5-1/8"x6-1/2") 2.9 - 3.5 kg (6.4 - 7.7 lbs.)

413x140x156 mm (16-1/4"x5-1/2"x6-1/8") 425x140x168 mm (16-3/4"x5-1/2"x6-5/8") 3.0 - 4.4 kg (6.6 - 9.7 lbs.)

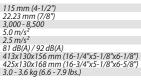
**GA026G** 125 mm (5") 22.23 mm (7/8") 3,000 - 8,500 6.5 m/s<sup>2</sup> 2.5 m/s<sup>2</sup>

GA023G ( )

125 mm (5") 22.23 mm (7/8") 3,000 - 8,500 6.5 m/s<sup>2</sup> 2.5 m/s<sup>2</sup> 81 dB(A) / 92 dB(A)

2.5 m/s 81 dB(A) / 92 dB(A) 413x140x152 mm (16-1/4"x5-1/2"x6") 425x140x165 mm (16-3/4"x5-1/2"x6-1/2") 2.9 - 4.4 kg (6.4 - 9.7 lbs.)

## GA028G



115 mm (4-1/2") 22.23 mm (7/8") 3,000 - 8,500 5.0 m/s² 2.5 m/s² or less 81 dB(A) / 92 dB(A) 413x130x152 mm (16-1/4"x5-1/8"x6") 425x130x165 mm (16-3/4"x5-1/8"x6-1/2") 2.9 - 3.6 kg (6.4 - 7.9 lbs.)

**GA031G** 

GA029G ( )

125 mm (5") 22.23 mm (7/8") 3,000 - 8,500 6.0 m/s<sup>2</sup> 3.0 m/s<sup>2</sup> 3.0 m/s \$2 dB(A) / 93 dB(A) \$413x140x156 mm (16-1/4"x5-1/2"x6-1/8") \$425x140x168 mm (16-3/4"x5-1/2"x6-5/8") \$3.0 - 4.5 kg (6.6 - 9.9 lbs.)

#### **GA032G**

125 mm (5") 22.23 mm (7/8") 3,000 - 8,500 6.0 m/s<sup>2</sup> 3.0 m/s<sup>2</sup> 82 dB(A) / 93 dB(A) 413x140x152 mm (16-1/4"x5-1/2"x6-") 425x140x165 mm (16-3/4"x5-1/2"x6-1/2") 3.0 - 4.4 kg (6.6 - 9.7 lbs.)

Standard equipment: Grinding Wheel, Toolless Wheel Cover, Side Grip, Lock Nut Wrench, Battery, Charger

#### **Product Comparison List**

Model No.		No load speed (rpm) Switch	Switch	h AWS	BL motor	AFT	Brake	ХРТ	Anti- restart	
100mm	115mm	125mm								function
GA021G NEW	GA022GNEW	GA023G NEW	3,000 - 8,500	Slide	•	•	•	•	•	•
GA024G NEW	GA025GNEW	GA026G NEW	3,000 - 8,500	Slide	•	•	•		•	•
GA003G	GA004G	GA005G	8,500	Slide		•	•	•	•	•
GA006G	GA007G	GA008G	8,500	Slide		•	•		•	•
GA027G NEW	GA028GNEW	GA029G NEW	3,000 - 8,500	Paddle	•	•	•	•	•	•
GA030G NEW	GA031GNEW	GA032G NEW	3,000 - 8,500	Paddle	•	•	•		•	•
GA011G	GA012G	GA013G	8,500	Paddle		•	•	•	•	•
GA014G	GA015G	GA016G	8,500	Paddle		•	•		•	•

The weight may differ depending on the attachment(s), including the battery cartridge. The lightest and heaviest combination, according to EPTA-Procedure 01/2014, are shown in the table.

Items of standard equipment and specifications may vary by country or area.



3-11-8 Sumiyoshi-cho, Anjo, Aichi, 446-8502 Japan