





■ Battery: BL4040







High power similar to corded models


Excellent combination of high efficiency and lightweight design



Low overall height







Lock lever

Enables easy depth locking.



3 stage cut depth adjustment

Select the stopper screw by rotating the



The flat-top design provides stability, making



A press of the Lock-off button turns the tool on in the standby mode and with the LED job light on for better view of the cutting position.

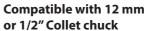


with Dust nozzle and Hose.



Soft start and soft brake Prevents damage to the workpiece

material due to recoil.











Accessories

Straight Guide with Micro Adjustment Part No. 195136-9



To install the straight guide assembly and trimmer guide assembly

Holder Assembly Part No. 122G61-3



 $I = 255 \, \text{mm}$ Part No. 256861-8 2 pieces required

Rod 8



Straight Guide Part No. 342428-9 Use with Holder Assembly and Rod 8 x2



Use with Holder Assembly and Rod 8 x2

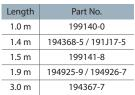


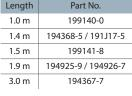




Part No. 194579-2

Guide Rail (Use with Guide Rail Adapter)





Clamp Set

(Use with Guide Rail)

Standard type Part No. 194385-5



Quick type Part No. 199826-6









Dust Nozzle Part No. 194934-8



Collet Cone Size

12 mm 1/2"

13 mm



Collet Sleeve

For the use of bits with smaller diameters



	From	То	Part No.
	12 mm	6 mm	763801-4 / 763811-1
		6.35 mm	763808-0
		8 mm	763804-8 / 763812-9 A-86206
		10 mm	763807-2
	1/2"	1/4"	763803-0 / 763809-8
		3/8"	763805-6/ 763810-3
		10 mm	763806-4

Templet Guide

(For fast production of complicated shapes by using templets.)



A (mm)	B (mm)	C (mm)	Part No.
7.7	9.5	11.5	164379-4
9	11	13	164775-6
10	12	9	164388-3
11	12.7	13	164776-4
14	17	20	165366-6
14.5	16	13	344364-5 / 345387-6 193043-0
18	20	13	164393-0
22	24	13	165364-0
24	27	13	164470-8 / A-86212
25	29	15	163080-8
27	30	13	164471-6
37	40	13	164472-4 / 165046-4

Charging Time

Part No. 763628-2

763622-4 763632-1

DC40RA	DC40RC			
22 min	30 min			
28 min	38 min			
45 min	67 min			
50 min	85 min			
76 min	170 min			
	22 min 28 min 45 min 50 min			

^{*1} Recommended battery

Cordless Router

RP001G 12 mm / - (-/1/2")

Variable Speed
Brake
Constant Speed
Soft Start
Must Collection
≣ ○ Built-in Job Light
Anti-restart function

Carrying Case

C	Collet size
В	ase size
P	lunge capacity
Ν	lo load speed
٧	ibration level
٧	ibration K factor
S	ound pressure level
S	ound power level
Ν	loise K factor
С	Dimensions (L x W x H
	Dimensions (Battery)
- 1	lot woight

60 mm (2-3/8") 8,000-25,000 min⁻¹ 6.3 m/s² 1.5 m/s² 92 dB(A) 100 dB(A) 135 x 275 x 288 mm (5-5/16 x 10-7/8 x 11-3/8") BL4025 4.0 - 5.2 kg (8.8 - 11.5 lbs.) BL4025 - BL4080F Net weight Net weight (Battery)

Standard Equipment :

Wrench, Collet sleeve, Templet guide, Dust nozzle, Straight guide, Holder, Rod, Chip deflector, Straight bit, Battery, Charger

12 mm/- (-/1/2") 150 x 130 mm (5-7/8 x 5-1/8")

The weight may differ depending on the attachment(s), including the battery cartridge. The lightest and heaviest combination, according to EPTA-Procedure 01/2014, are shown in the table. Items of standard equipment and specifications may vary by country or area.





